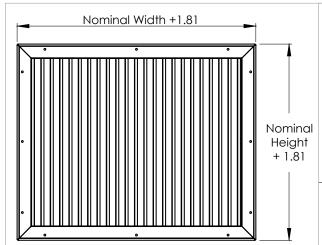


Commercial Submittal

Stainless Steel Fixed 45° Louvered Blade Grille (blades parallel to shortest dimension)

MODEL: 916-SS



Standard Features:

- Type 304 stainless steel
- Fixed 45° louvered blades parallel to shortest dimension
- · Approximately 60% free area
- Designed for limited vision through grille
- Louvered blades are reinforced from rear on approximately 12" centers
- · Countersunk mounting holes with stainless sheet metal screws
- Minimum size 4"x4"
- Maximum size 60"x48"
- · Satin polished finish

Options:

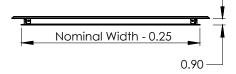
Type 316 stainless steel

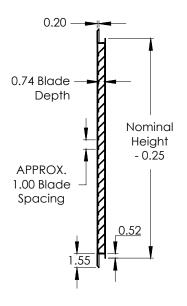
Opposed blade damper

Square to round transition collar

T-Bar application

Tamper Proof Screws - stainless steel Torx Center Pin





Additional Information:

Submittal Notes

Project / Location:	
Engineer:	
Architect:	
Contractor:	