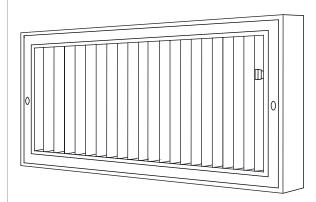
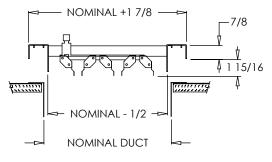


Residential Submittal

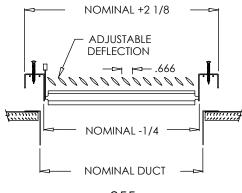
Adjustable Baseboard Register

CSW Industrials Companies —











Additional Information:	Submittal Notes
Project / Location:	
Engineer:	
Architect:	
Contractor:	

Standard Features:

MODEL: 955 Series

- Extruded aluminum frame with signature line marks
- Adjustable steel blades are parallel to shortest dimension
- Margin edges are 7/8" projection for baseboard installation
- Nylon bushings for easy adjustment and quiet setting of airfoil blades
- Lever operated multi-shutter damper
- Countersunk mounting holes with color matching 2" baseboard Phillips screws
- All component parts, rivets, linkage, and handle enclosed in valve to assure trouble-free operation
- Rust resistant pre-coat with durable powder finish
- Soft white

Options:

Recessed screwdriver operated Opposed Blade Damper (955-0) T-20 Tamper Proof Screws



Soft White

Driftwood Tan

DESIGNER COLORS



Aluminum Paint

- Warm White
- Glossy White

955-Sub